

# Washroom Accessories



### Three Design-Integrated Collections







Complimentary curvilinear 27° arcs, radii and reveals



Seamless monoform draws, flush locks, precise fit & finish

#### **ConturaSeries**

Improved ConturaSeries sets the bar for design innovation and quality. ConturaSeries towel dispensers now feature the new TowelMate paper saving system. TowelMate limits paper delivery to one towel at a time, eliminating towel bunching and waste. Saves 20% or more in paper towels used; preserving the environment and lowering operating costs.

Improved ContraSeries waste bins now include LinerMate bag holders. LinerMate provides a neat, flush appearance with no unsightly bag overhang.

ContraSeries is manufactured with satin-finish type 304 stainless steel.





Flush-mounted, rectangular doors and openings



Consistent unidirectional grain, concealed flanges

#### **TrimLineSeries**

TrimLineSeries features a contempory minimalist design and recessed mounting, manufactured with satin-finish type 304 stainless steel. The new low-profile TrimLineSeries warm air hand dryer visually compliments the Series and supports inclusive design for Accessibility compliance.

TrimLineSeries features 90° angles on all exterior and interior corners and openings. Flanges are concealed for additional design simplicity.





Classic bevelled flanges, hemmed edges, piano hinges



Ideal for budget projects; standard for lasting durability

#### **ClassicSeries**™

A bevelled flange is the visual trademark of the ClassicSeries, the traditional standard for our most comprehensive selection of satin-finish type 304 stainless steel accessories. Newest amongst them is our automatic roll towel dispensers, available in surface-mounted, semi-recessed and modular towel/waste combination units.

ClasicSeries accessories feature satin-finish stainless steel throughout, whilst being engineered for the economic demands of price-sensitive projects.



# Index



	Paper Towel Dispensers & Waste Combination Units	Page 4 - 6
	Paper Towel Dispenser, Dryer & Waste Combinations	Page 6
	Paper Towel Dispensers & Waste Bins	Page 7 & 8
	Toilet Roll Holders & Robe Hooks	Page 9 - 12
	Soap Dispensers	Page 13 & 14
à	Baby Change	Page 14 & 15
1	Shower Seats	Page 16
	Mirrors & Shelves	Page 17 & 18
	Dryers	Page 18 & 19
	Grab Rails & Shower Curtain Rails	Page 19 - 22
r r v	Miscellaneous Accessories	Page 22 & 23
	DDA Compliant Products - conforming to; AS1428.01-2011	Page 23 & 24



### Paper Towel Dispensers & Waste Combination Units



#### Contura



#### B-4369 **Contura Recessed Paper Towel & Waste**

Satin Finish Stainless Steel 325 W x 710 H Waste Capacity: 9.8 L Includes: new LinerMate Includes: new TowelMate



#### B-43699 **Contura Surfaced Mounted Paper Towel & Waste**

As B-4369, but surface mounted 325 W x 710 H x 170 D Waste Capacity: 9.8 L Includes: new LinerMate Includes: new TowelMate



#### B-43944 **Contura Recessed Paper Towel & Waste**

Satin Finish Stainless Steel 443 W x 1429 H Waste Capacity: 56.8 L Includes: new LinerMate Includes: new TowelMate

#### Contura



#### B-43949 **Contura Surface Mounted** Paper Towel & Waste

Satin Finish Stainless Steel 443 W x 1429 H x 230 D Waste Capacity: 56.8 L Includes: new LinerMate Includes: new TowelMate

#### Trimline



#### B-36903 **Trimline Recessed Paper Towel & Waste**

Satin Finish Stainless Steel 330 W x 791 H Waste Capacity: 6.1 L



#### B-369039 **Trimline Surfaced Mounted Paper Towel & Waste**

Satin Finish Stainless Steel 330 W x 791 H x 140 D Waste Capacity: 6.1 L

#### Trimline



#### B-3803 **Trimline Recessed Paper Towel & Waste**

Satin Finish Stainless Steel 330 W x 1400 H Waste Capacity: 24 L



#### B-38039

**Trimline Surfaced Mounted Paper Towel & Waste** 

Satin Finish Stainless Steel 330 W x 1400 H Waste Capacity: 24 L



B-3803-130 Trimline Series **TowelMate Module** 

> Stainless Steel 2B Finish 270 W x 425 H x 150 D Reduces towel waste by 20-40%



### Paper Towel Dispensers & Waste Combination Units



#### Trimline



# B-38034 Trimline Recessed Paper Towel & Waste

Similar to B-3803, but only dispenses C-fold and multifold towels.
Waste Capacity: 14 L



# B-38032 Trimline Semi-Recessed Paper Towel & Waste

Similar to B-38034, with 51mm stainless steel skirt for semi-recessing. Waste Capacity: 24 L



# B-380349 Trimline Recessed Paper Towel & Waste

Similar to B-38034, with 103mm stainless steel skirt for surface mounting. Waste Capacity: 14 L

#### Trimline



## B-39003 Trimline Recessed Paper Towel & Waste

Satin Finish Stainless Steel 435 W x 1420 H Waste Capacity: 45.4 L

#### Classic

B-369



#### Classic Recessed Paper Towel & Waste

Satin Finish Stainless Steel 355 W x 710 H Dispenses 350 C-fold



# Classic Surfaced Mounted Paper Towel & Waste

Similar to Model B369 with stainless steel skirt for surface mounting

#### Classic



#### B-3942 Classic Recessed Paper Towel & Waste

Similar to B-3944, with a 51mm stainless steel skirt for semi-recessed mounting



#### B-3944 Classic Recessed Paper Towel & Waste

Satin Finish Stainless Steel 445 W x 1430 H Waste Capacity: 45.4 L



#### B-3947

B-3699

# Classic Recessed Paper Towel & Waste

Similar to B-3944, with 68.1 L waste bin.



### Paper Towel Dispensers & Waste Combination Units



#### Classic



**Classic Recessed Paper** B-3949 **Towel & Waste** 

Similar to B-3944, with 100mm stainless steel skirt for surface mounting.



#### **Classic Recessed Paper** B-3961 **Towel & Waste**

Satin Finish Stainless Steel 435 W x 1420 H Waste Capacity: 45.4 L



#### **Classic Recessed Paper** B-39617 **Towel & Waste**

Similar to B-3961, but with 68.1 L waste bin

#### Classic



#### **Classic Recessed Paper** B-39619 **Towel & Waste**

Similar to B-3961, with 100mm stainless steel skirt for surface mounting

#### **TowelMate**



#### **TowelMate Module** B-369-130

Contura, Classic & Trimline Satin Finish Stainless Steel 270 W x 230 H x 90 D

Reduces towel waste by 20-40%

#### **Trimline**



#### **Trimline Recessed Paper** B-38033 Towel, Waste & Dryer

**3-in-1** Unit

Satin Finish Stainless Steel 385 W x 1415 H Waste Capacity: 12.5 L

#### **Trimline**



**B-380339** Trimline Surface-mounted Paper Towel, Waste & Dryer

**3-in-1** Unit Satin Finish Stainless Steel 385 W x 1415 H Waste Capacity: 12.5 L



**B-815969** Trimline Recessed Paper

**Towel, Waste & Dryer 3-in-1** Unit

Similar to Model B-38033, this unit is narrower and taller 330 W x 1830 H Capacity: 24 L



**B-8159699** Trimline Recessed Paper Towel, Waste & Dryer

**3-in-1** Unit Similar to B-815969, but surface mounted. Waste Capacity: 24 L



#### Classic



#### B-262 Classic Surface Mounted Paper Towel Dispenser

Satin Finish Stainless Steel 275 W x 355 H Dispenses 400 C-fold towels Lockable cabinet



#### B-2620 Classic Surface Mounted Paper Towel Dispenser

Satin Finish Stainless Steel 275 W x 355 H Dispenses 400 C-fold towels



#### B-2621 Classic Surface Mounted Paper Towel Dispenser

Satin Finish Stainless Steel 275 W x 180 H Dispenses 200 C-fold towels



# B-2974 Surface Mounted Automatic Roll Paper Towel Dispenser

Satin Finish Stainless Steel 385 W x 465 H x 230 D Dispenses 205 W x 244 M Rolls Electronic Sensor & Controls



# B-29744 Semi-Recessed Automatic Roll Paper Towel Dispenser

Satin Finish Stainless Steel 435 W x 515 H x 130 D Dispenses 205 W x 244 M Rolls Electronic Sensor & Controls



# B-35903 Trimline Recessed Paper Towel Dispenser

Satin Finish Stainless Steel 330 W x 480 H Dispenses C-fold & Multifold towel

#### Contura



#### 4262 Contura Surface Mounted Paper Towel Dispenser

Satin Finish Stainless Steel 275 W x 345 H Dispenses 400 C-fold towels Includes New TowelMate

#### Trimline



# Trimline Recessed Paper Towel Dispenser

Satin Finish Stainless Steel 290 W x 455 H Capacity: 600 C-fold towels



# B-526 Trimline Countertop Mounted Paper Towel Dispenser

Satin Finish Stainless Steel 324 W x 152 H Mounts in counters 19-38 thick

#### Waste Bins



#### Trimline



**B-2400** Floor Standing Waste Receptacle

Satin Finish Stainless Steel 290 W x 815 H Waste Capacity: 125 L

#### Contura



**B-277** Surface Mounted **Waste Bin** 

Includes New LinerMate Satin Finish Stainless Steel 385 W x 585 H Waste Capacity: 48.3 L



B-43644 Recessed **Waste Bin** 

Includes New LinerMate Satin Finish Stainless Steel 265 W x 705 H Waste Capacity: 48.3 L

#### Classic



#### **Surface Mounted** Waste Bin

Satin Finish Stainless Steel 420 W x 585 H Waste Capacity: 75.7 L



#### B-529 Circular **Waste Chute**

**Bright Stainless Steel** 173 W x 151 H Rolled Flange



#### B-527 **Recessed Counertop Waste Door**

Satin Finish Stainless Steel 324 W x 152 H Mounts in counters 19-38 thick



**B-2300** Floor Standing Dome **Lid Waste Recepticle** 

Satin Finish Stainless Steel 381 W x 787 H Waste Capacity: 68.1 L

#### Classic



B-3944-134

B-43644-134

B-4369-134

B-43944-134

LinerMate<sup>®</sup> Accessory

Classic & Contura Series

Molded Plastic Sleeve Satin Stainless Steel 375 W x 565 H x 180 D Waste Capacity: 45.4 L



#### **B-279** Surface Mounted Waste Bin

B-276 Satin Stainless Steel B-279 355 W x 455 H

Waste Capacity: 24.2 L

203 W x 584 H B-276 Waste Capacity: 45.4 L



#### B-2250 Floor Standing **Waste Bin**

Satin Stainless Steel 340 W x 750 H Waste Capacity: 49.2 L



**B-2260** Floor Standing Waste Bin

B-2280 Satin Stainless Steel Open-Top, No Cover

B-2260 320 W x 560 H Waste Capacity: 49.2 L

B-2280 355 W x 760 H Waste Capacity: 79.5 L



#### **Toilet Roll Holders**



#### Contura



B-4288

#### **Contura Surface Mounted** Multi Toilet Roll Dispenser

Satin Finish Stainless Steel 155 W x 280 H Holds 2 standard toilet rolls



B-4388

#### **Contura Recessed Multi Toilet Roll Dispenser**

Satin Finish Stainless Steel 190 W x 320 H Holds 2 standard toilet rolls



B-667

#### **Recessed Toilet Tissue Dispenser**

Bright Polished Stainless Steel 155 W x 155 H For stud walls or countertop aprons

B-6677

Satin Finish Stainless Steel

#### Trimline



B-669

#### **Trimline Recessed Toilet Roll Dispenser**

Bright Polished Stainless Steel 155 W x 155 H

For stud walls or countertop aprons

B-6697

Satin Finish Stainless Steel



B-699

#### **Trimline Recessed Dual Toilet Roll Dispenser**

Bright Polished Stainless Steel 315 W x 155 H

B-6997

Satin Finish Stainless Steel



B-6699

#### **Trimline Surface Mounted Toilet Roll Dispenser**

Bright Polished Stainless Steel 155 W x 155 H

B-66997

Satin Finish Stainless Steel

#### Trimline



B-6999

#### **Trimline Surface Mounted Dual Toilet Roll Dispenser**

**Bright Polished Stainless Steel** 315 W x 155 H

B-69997

Satin Finish Stainless Steel

#### Classic



B-2888

#### **Classic Surface Mounted Multi Toilet Roll Dispenser**

Satin Finish Stainless Steel 155 W x 280 H Holds 2 standard toilet rolls



B-3888

#### **Classic Recessed Multi Toilet Roll Dispenser**

Satin Finish Stainless Steel 190 W x 320 H Holds 2 standard toilet rolls



#### Classic



B-27313 Classic Surface Mounted 3 Toilet Tissue Dispenser

> Satin Finish Stainless Steel 125 W x 375 H



B-2890 Classic Surface Mounted
Jumbo Toilet Roll Dispenser

Satin Finish Stainless Steel 271 W x 271 H



B-2892 Classic Surface Mounted Twin Toilet Roll Dispenser

> Satin Finish Stainless Steel 525 W x 290 H

#### Classic



B-2721 Classic Surface Mounted Toilet Tissue Dispenser

Satin Finish Stainless Steel 130 W x 230 H



B-2840 Classic Surface Mounted Toilet Tissue Dispenser

Satin Finish Stainless Steel 405 W x 100 H



B-685 Classic Single Roll Toilet
Tissue Dispenser

Bright Polished Stainless Steel 185 W x 85 Proj.

B-6857 Satin Finish Stainless Steel

#### Classic



B-686 Classic Surface-Mounted Toilet Tissue Dispenser

Bright-polished stainless steel Holds rolls up to 140 diameter 320 W x 85 Proj.

B-6867 Satin Finish Stainless Steel



B-273 Classic Surface-Mounted Toilet Tissue Dispenser

Cast aluminium, Satin Finish Controlled delivery 165 W x 125 Proj.

B-2730 HD Cast aluminium, Satin Finish



B-274 Classic Surface-Mounted Toilet Tissue Dispenser

> Cast aluminium, Satin Finish Double Roll, controlled delivery 320 W x 125 Proj.

B-2740 HD Cast aluminium, Satin Finish

# BOBRICK

#### Classic



# B-2746 Classic Surface-Mounted Double Toilet Tissue Disp.

Cast aluminium, Satin Finish Tumbler lock, controlled delivery 360 W x 135mm Proj.

B-27460

HD cast aluminium, Satin Finish



#### B-264 Classic Surface-Mounted Toilet Tissue Dispenser

Bright-polished, chrome-plated steel Vandal-resistant 150 W x 110 Proj.



# B-265 Classic Double-Roll Toilet Tissue Dispenser

Bright-polished, chrome-plated steel Vandal-resistant 310 W x 110 Proj.

#### Classic



# 3-541 Classic Spare Toilet Roll Holder

Satin Finish Stainless Steel Concealed mounting plate 50 W x 202 H



# B-543 Classic Surface-Mounted Toilet Tissue Dispenser

Satin Finish Stainless Steel Concealed mounting plate 140 W x 115 H



#### B-544 Toilet Brush Holder

Satin Finish Stainless Steel Wall Mounting Bracket 95 W x 415 H x 105 D

#### Classic



# B-543 Theft-Resistant Toilet Tissue Spindle

Black High-impact Polystyrene Concealed Locking Mechanism 115 - 130 W x 30 H

# Our Commitment to Non-Proprietary Dispensing;

Bobrick dispensers are designed to accept commonly available consumables, such as soaps, paper towels and toilet tissue.

Our commitment to non-proprietary systems frees building owners from expensive and restrictive consumable contracts and lowers their operating costs.

#### Our Commitment to the Environment;

Bobrick washroom accessories are manufactured to be environmentally responsible, using 50-70% recycled and recyclable stainless steel.

Koala Kare products are fabricated from 50% recycled polyethylene and stainless steel.

Recent dispensing innovations, including TowelMate, automatic roll towel dispensers and the TrimLineSeries Dryers, set new standards in paper and waste reduction.



#### Classic



B-670 B-6707

**Classic Surface-Mounted Utility hook** 

B-670 B-6707 Bright polished Stainless Steel Satin Finish Stainless Steel 50 W x 50 Proj.



B-671

**Classic Surface-Mounted Single Robe Hook** B-6717

B-671 Bright polished stainless steel B-6717 Satin Finish Stainless Steel 50 W x 50 Proj.



**Classic Cubicle** B-542 **Collection Coat Hook** 

Satin Finish Stainless Steel Concealed mounting plate ø50 W x 33 Proj.

#### Classic



B-672 B-6727

**Classic Surface-Mounted Double Robe Hook** 

B-672 B-6727 Bright polished Stainless Steel Satin Finish Stainless Steel 105 W x 60 Proj.



B-682 B-6827

**Classic Surface-Mounted** Hat and Coat Hook

B-682 Bright polished Stainless Steel B-6827 Satin Finish Stainless Steel 50 W x 165 H x 80 Proj.



B-677 B-6777

**Classic Surface-Mounted Towel Pin** 

B-677 Bright polished Stainless Steel B-6777 Satin Finish Stainless Steel 50 W x 85 Proj.

#### Classic



#### B-212 **Hook And Bumper**

Matte Finish Cast Aluminium 40 W x 65 H x 95 Proj.



#### Classic Surface-Mounted **Towel Bar**

B-674x18 Bright polished Stainless Steel: 500 W B-674x24 Bright polished Stainless Steel: 650 W B-6747x18 Satin Finish Stainless Steel: 500 W B-6747x24 Satin Finish Stainless Steel: 650 W



#### Contura



# B-4063 Contura Recessed Soap Dispenser

Satin Finish Stainless Steel Capacity: 1.5 L 185 W x 160 H



# B-4112 Contura Surface-Mounted Soap Dispenser

Satin Finish Stainless Steel Capacity: 1.2 L 180 W x 155 H



# B-4112 316 Contura Surface-Mounted Soap Dispenser

Satin Finish **316** Stainless Steel Capacity: 1.2 L 180 W x 155 H

#### Contura



# B-822 Contura Lavatory-Mounted Soap Dispenser

Bright polished stainless steel Capacity: 1.0 L Body: High-impact-resistant plastic



# B-922 Contura Lavatory-Mounted Soap Dispenser

Bright polished stainless steel Capacity: 3.3 L Under-The-Counter Soap Reservoir

#### Classic



# B-2112 Classic Surface-Mounted Soap Dispenser

Satin Finish Stainless Steel Capacity: 1.2 L 205 W x 120 H


#### Classic

B-2111



#### Classic Surface-Mounted Soap Dispenser

Satin Finish Stainless Steel Capacity: 1.2 L 120 W x 205 H



Trimline

#### B-306

# Trimline Recessed Soap Dispenser

Satin Finish Stainless Steel Capacity: 1.3 L 240 W x 140 H



#### B-8601

# Trimline Panel-Mounted Soap Dispenser

Bright polished stainless steel Capacity: 1.0 L Body: High-impact-resistant plastic

### Soap Dispensers



#### Classic



#### B-26607

#### Classic Surface-Mounted Soap Cartridge Dispenser

Satin Finish Stainless Steel Capacity: 500 ML 96 W x 286 H



#### B-26617

#### Classic Surface-Mounted Soap Cartridge Dispenser

Satin Finish Stainless Steel Capacity: 1.0 L 96 W x 336 H



#### B-26627

#### Classic Surface-Mounted Foam Cartridge Dispenser

Satin Finish Stainless Steel Capacity: 500 ML 96 W x 286 H

#### Classic



#### B-26637

KB200

# Classic Surface-Mounted Foam Cartridge Dispenser

Satin Finish Stainless Steel Capacity: 1.0 L 96 W x 336 H

#### Baby Change



#### What is Microban® antimicrobial product protection?

Microban® built-in antimicrobial protection is a broad range of technologies for solid products, coatings and fibers.

Microban antimicrobial protection gives products an added level of protection against damaging microbes such as, bacteria, mold and mildew that can cause stains, odors and product deterioration.

Microban® protection continuously fights the growth of microbes that can cause stains, odors and product degradation.

Microban protection makes the products in your home easier to clean and keeps them cleaner and fresher between cleanings.

### Baby Change



# Horizontal Wall-Mounted Baby Changing Station

Polypropylene: Holds to 90 Kg 889 W x 565 H Available in Colours;

-00 CREAM

01 GREY

-05 WHITE GRANITE



#### KB101 Vertical Wall-Mounted

**Baby Changing Station** 

Polypropylene: 11g Steel mtg. plates 559 W x 902 H Available in Colours;

-00 CREAM

-01 GREY

-05 WHITE GRANITE





#### KB102

#### Wall-Mounted Child Protection Seat

Polypropylene: S/S hinge rod 559 W x 902 H Available in Colours;

-00 CREAM

-01 GREY

05 WHITE GRANITE

# **BOBRICK**

#### Baby Change



#### **KB108** Horizontal Oval Baby **Changing Station**

Polypropylene: Changing surface: 0.2 m<sup>2</sup> 860 W x 521 H Available in Colours;

-00 CREAM

-12 GREY GRANITE



#### KB110-SSRE **Recessed Horizonal Baby Changing Station**

Satin Finish Stainless Steel High density grey polyethyene 939 W x 584 H



#### KB110-SSWM

#### **Surface Mounted Baby Baby Changing Station**

Satin Finish Stainless Steel High density grey polyethyene 829 W x 508 H

#### Baby Change



#### **Recessed Horizonal Baby Changing Station**

Brushed-finish Stainless Steel High density polyethyene interior 940 W x 584 H



#### KB111-SSRE

#### **Semi-Recessed Vertical Baby Changing Station**

Brushed-finish Stainless Steel High density polyethyene interior 615 W x 999 H





# **Baby Changing Station**

Brushed-finish Stainless Steel High density polyethyene interior 565 W x 958 H

#### Baby Change

KB100-ST





#### KB112-01CT

#### **Countertop Mounted Baby Change Station**

High-density grey polyethylene 927 W x 575 H



#### KB112-01RE

#### **Countertop Recessed Baby Change Station**

High-density grey polyethylene 812 W x 498 H



KB150-99

**Sanitary Bed Liners** 

500 liners per carton



#### Shower Seats



#### B-819687 Phenolic Folding Shower Seat

Meets DDA Compliance Code Satin Finish Stainless Steel Frame 960 W x 355 H



#### B-517 **Folding Shower Seat** With Padded Cushion

Satin Finish Stainless Steel Frame Left hand seat 835 W x 540 H



#### **B-518** Folding Shower Seat **With Padded Cushion**

Satin Finish Stainless Steel Frame Left hand seat 835 W x 540 H

#### Shower Seats



#### **B-5181** Reversible Solid Phenolic **Folding Shower Seat**

Satin Finish Stainless Steel Frame 840 W x 530 H



#### **B-5191** Solid Phenolic Folding **Shower/Dressing Area Seat**

Satin Finish Stainless Steel Frame 455 W x 365 H

#### Soap Dishes



#### B-4380 Recessed Heavy Duty Soap Dish

Matte Finish Stainless Steel 185 W x 125 H x 73 D



#### B-680 **Surface Mounted** B-6807

Soap Dish

B-680 B-6807

Bright Finish Stainless Steel Satin Finish Stainless Steel 110 W x 50 H x 85 D



#### B-661 B-6617

Recessed Soap Dish

B-661 B-6617 Bright Finish Stainless Steel Satin Finish Stainless Steel 125 W x 125 H x 73 D







#### B-290 Mirror

Glass Mirror, Channel Frame Satin Stainless Steel Finish (Type 304). Standard sizes available eg. B-290 2436: 610 W x 910 H



#### B-165 Mirror

Glass Mirror, Angle Frame Bright Stainless Steel Finish (Type 400). Standard sizes available eg. B-165 2436: 610 W x 910 H



#### B-319584 Mirror (Tilt)

Glass Mirror. Satin Stainless Steel Frame 406 W x 960mm H



#### B-293 2436 Mirror (Tilt)

Glass Mirror Satin Stainless Steel Frame 610 W x 910 H



#### B-2908 1830 Mirror

Safety Glass Mirror. Angle Frame Satin Stainless Steel Finish 460 W x 760 H



#### B-1658 1639 Mirror

Safety Glass Mirror. Channel Frame Bright Stainless Steel Finish 406 W x 990 H



#### B-292 Mirror W/Shelf

Glass Mirror, Stainless Steel Frame & Shelf (Type 304) Standard sizes are available eg. B-292 2436: 610 W x 910 H



#### B-166 Mirror W/Shelf

Glass Mirror, Stainless Frame & Shelf (Type 400). Standard sizes available eg. B-166 2436: 610 W x 910 H



# B-1556 Mirror Frameless Stainless Steel

Highly Reflective Polished Metal Custom sizes available eg. B-1556 2436: 597 W x 902 H

### Shelves & Hand Dryers



#### Shelves



#### **B-295** Stainless Steel Shelf

Satin Finish Stainless Steel Standard depth; 125 D Available in Standard Widths;

x14 355 W (Acces/Disabled)

x16 405 W

x18 455 W

x24 610 W



#### B-683x24 **Stainless Steel Shelf**

**Bright Polished Finish** Concealed Fixing 145 D x 610 W

#### Dryers



B-715 Elan™ Hand Dryer

Satin Finish Stainless Steel 5 year warranty 295 W x 280 H

#### Dryers



#### B-740 Eclipse™ Hand Dryer (White)

Contemporary styling. Durable drawn steel cover 10 Year warranty 390 W x 225 H



#### **Eclipse™ Hand Dryer** B-748 (Chrome)

Contemporary styling. Durable drawn steel cover 10 Year warranty 390 W x 225 H



#### B-7120 Trimline™ Hand Dryer

Epoxy powder-coated White Cover Low-profile, contemporary design 10 year warranty 350 W x 345 H

#### Dryers



#### B-7128 Trimline™ Hand Dryer

Satin Finish Stainless Steel Cover Low-profile, contemporary design 10 year warranty 350 W x 345 H



#### B-700 Aircraft® Hand Dryer

Cast-iron, Vitreous Enamel Cover 10 year warranty 350 W x 265 H



#### B-750 **Recessed Aircraft® Hand Dryer**

Cast-iron, Vitreous Enamel Cover 10 year warranty 385 W x 300 H

### Hand Dryers



#### Dryers



#### B-319327

#### **Recessed Dryer & Waste Recepticle**

**2-in-1** Unit

Satin Finish Stainless Steel Waste Capacity: 24 L 385 W x 1415 H



#### B-3193279

#### **Surface Mount Dryer** & Waste Recepticle

**2-in-1** Unit

Satin Finish Stainless Steel Waste Capacity: 24 L 385 W x 1415 H

#### **Grab Rails**

#### **Designers Note:**

All Grab Rails are ø32 dia, 304 Satin Finish Stainless Steel, have 60 wall clearance and concealed fixings - unless otherwise noted.

Suits disabled code AS1428.1-2009 - when installed correctly.



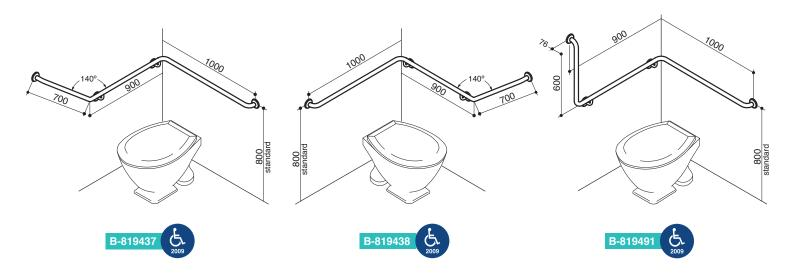


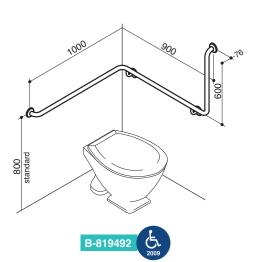
= MEETS DISABLED CODE



= AMBULANT RAIL ONLY

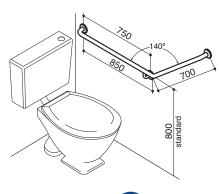
#### Grab Rails









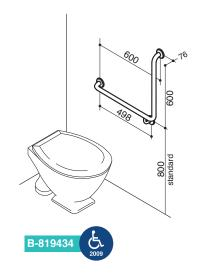


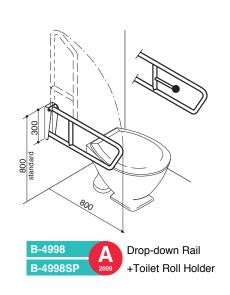


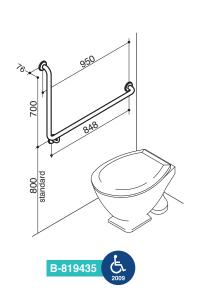
### Grab Rails

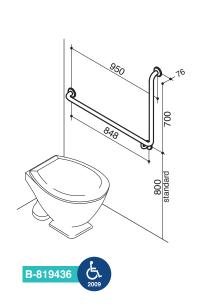














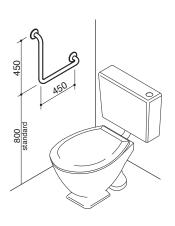
B-819439 B-819440 B-819441

Length: 450 Length: 600 Length: 750

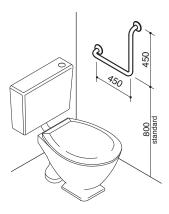
B-819443 B-81944n

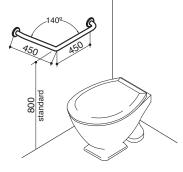
B-819442

Length: 900 Others available



B-819489





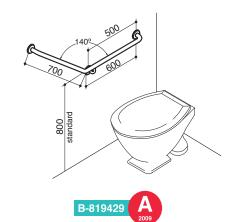






#### Grab Rails

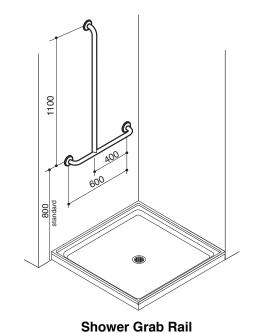


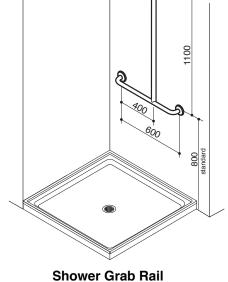




Shower Curtains

#### Grab Rails





35



B-204-1 Shower Curtain Hook

ø2.0 Stainless Steel

#### Shower Curtains

B-SGR116L

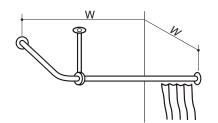




B-204-2 1065 W x 1830 H

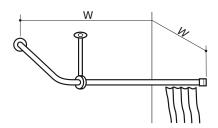
B-204-3 1780 W x 1830 H

Longer Sizes available upon request



Corner Shower Curtain Rail with Ceiling Support

B-SCR9 900 W B-SCR10 1000 W B-SCR12 1200 W B-SCR15 1500 W



**Corner Shower Curtain Track** with Ceiling Support

B-SCT9	900 W
B-SCT10	1000 W
B-SCT12	1200 W
B-SCT15	1500 W



### Miscellaneous Accessories



#### Hooks



#### B-211 Heavy Duty Clothes Hook

Brass with Satin Nickel Finish Exposed Mounting 70 W x 85 H



#### B-2116 Heavy Duty Clothes Hook

Brass with Satin Nickel Finish Withstands 136kg downward pull if installed correctly



#### B-233 HOOK

Satin Finish Stainless Steel 30 W x 55 H

#### Hooks



#### B-232 x24

**HOOK PANEL** 

Satin Finish Stainless Steel. Available in panels of 3 hooks. 610 W x 165 H



#### B-239 x34

SHELF, MOP HOLDERS & RAG HOOKS

Satin Finish Stainless Steel. 3 anti-slip mop holders 865 W x 330 H x 205 D

#### Mop Holders



#### **MOP HOLDER**

Satin Finish Stainless Steel. 3 mop holders 610 W



#### B-223x36 MOP HOLDER

Satin Finish Stainless Steel. 4 mop holders 915 W



#### B-224x36

**UTILITY SHELF** 

Satin Finish Stainless Steel 4 Mop Holders 915 W

B-223x24

### AS 1428.01 - 2011 Compliant



#### Dryers



B-7120

TRIMLINE™ (WHITE) **HAND DRYER** 

Black trim for luminance contrast 350 W x 345 H 10 year warranty



B-7128

TRIMLINE™ (STAINLESS) **HAND DRYER** 

Black trim for luminance contrast 350 W x 345 H 10 year warranty

#### Shower Seat



B-819687

**SHOWER SEAT FOLDING** 

Seat: Solid Phenolic 960 W x 390 D Meets Disabled Code





B-295 x14

**SHELF** STAINLESS STEEL

Satin Finish, 355 W x 125 D

#### Mirrors



B-2908 1639

**MIRROR** ACCESS/DISABLED

Safety Glass. Stainless Steel Angle Frame 406 W x 990 H



B-1658 1639

**MIRROR ACCESS/DISABLED** 

Safety Glass. Stainless Steel Channel Frame 406 W x 990 H

(23)



### AS 1428.01-2011 Compliant





B-4369 CONTURA™ **TOWEL AND WASTE** 

> Satin Finish Stainless Steel, Patented 325 W x 710 H x 65 D Recessed

Includes New TowelMate & LinerMate



B-43699 **CONTURA™ TOWEL AND WASTE** 

> Satin Finish Stainless Steel, Patented 325 W x 710 H x 140 D Surface-mounted

> Includes New TowelMate & LinerMate



B-4112 **CONTURA™ SURFACE-MOUNTED SOAP DISPENSER** 

> Satin Finish Stainless Steel, Patented 180 W x 155 H x 85 / 65 D 1.2 L capacity





KB-200 **BABY CHANGE TABLE** 

> Horizontal Wall-Mounted 890 W x 550 H x 102 / 562 D



**B-BR35 WC BACK REST** 

Satin Finish Stainless Steel Frame Concealed Wall-fixings Adjustable padded cushion 560 W with Depth Adjustment



**B-BR36** Deluxe WC BACK REST

Satin Finish Stainless Steel Frame Concealed Wall-fixings Adjustable padded cushion 560 W with Depth Adjustment





### **TB-88 Washroom Accessories LEED Information**

Bobrick uses type-304 stainless steel in the manufacture of its washroom accessories. The stainless steel material used contains a signifiant amount of post industrial recycled stainless steel content balanced with virgin iron and ferrous alloys.

The recycled stainless steel content varies because Bobrick sources stainless steel worldwide and Bobrick products are manufactured in different locations.

The following numerical list of Bobrick models indicates the percentage content of recycled stainless steel in each product.

	Recycled ainless Steel Content	Sta	Recycled inless Steel Content	Stainl	cycled ess Steel ntent
B-1556 Series	60-75%	B-277	50-70%	B-3479	60-70%
B-165 Series	50-70%	B-279	67%	B-353	67%
B-1658 Series	50-70%	B-2840	65%	B-35303	67%
B-166 Series	60-75%	B-2860	50-70%	B-354	67%
204-1	50-65%	B-2888	67%	B-357	60-70%
B-207	65-70%	B-2890	50-65%	B-3571	60-709
B-2111	50-70%	B-2892	65%	B-3574	60-709
B-2112	50-70%	B-290 Series	50-70%	B-3579	60-709
B-221	67%	B-2908 Series	60-75%	B-359	67%
B-223	65%	B-292 Series	60-75%	B-35903	67%
B-224	65%	B-293 Series	60-75%	B-369	67%
B-232	65%	B-294 Series	60-75%	369-130	759
B-239	65%	B-295	65%	B-36903	679
B-240	65%	B-296	65%	B-3699	67%
B-254	67%	B-297	50-70%	B-3706 Series	60-70
B-261	50-70%	B-2974	50-70%	3706-176	659
B-262	67%	B-29744	50-70%	B-37063 Series	60-70
262-130	82-84%	B-298	65%	B-370634 Series	60-70
B-2620	67%	B-299	50-70%	B-370639 Series	60-70
B-2621	67%	B-301	67%	B-3803	67%
B-26212	67%	B-3013	67%	3803-130	75°
B-263	50-70%	B-306	50-70%	B-38032	67%
B-270	67%	B-3094	67%	B-38034	67%
B-2706 Series	60-70%	B-318	50-70%	B-380349	679
B-272	50-70%	B-347	60-70%	B-3888	67%
B-27313	50-70%	B-3471	60-70%	B-39003	67%
B-275	67%	B-3474	60-70%	39003-130	75°

continued . . .



© 2011 by Bobrick Washroom Equipment, Inc.



# **Advisory Bulletin**



Model No.	Recycled itainless Steel Content	Stain	ecycled lless Steel ontent	Stai	Recycled nless Steel content
B-390034	67%	B-529	50-65%	B-7671	50-65%
B-3942	67%	B-530	65-70%	B-76717	50-65%
B-3944	67%	B-5806 Series	65-70%	B-7672	50-65%
3944-52	67%	B-5837	65-70%	B-76727	50-65%
3944-130	69%	B-58616	65-70%	B-7685	50-65%
3944-134	50-70%	B-6047	65-70%	B-76857	50-65%
B-3947	67%	B-6107	65-70%	B-7686	50-65%
B-3949	67%	B-663	50-65%	B-76867	50-65%
B-3961	67%	B-6637	50-65%	B-822	50-70%
3961-50	67%	B-667	50-70%	B-8221	50-70%
B-39617	67%	B-6677	50-70%	B-82216	50-70%
B-39619	67%	B-669	50-70%	B-8226	50-70%
B-397	50-70%	B-6697	50-70%	B-830	50-70%
B-3974	67%	B-6699	50-70%	B-8397	50-65%
B-39747	67%	B-66997	50-70%	B-942	65%
3974-50	67%	B-670	50-70%	B-983	65%
B-3979	67%	B-6707	50-70%	B-985	65%
B-398	50-70%	B-671	50-70%	KB100-ST	48%
B-4063	50-70%	B-6717	50-70%	KB110-SSRE	55%
B-4112	50-70%	B-672	50-70%	KB110-SSWM	55%
B-4221	65%	B-6727	50-70%	KB111-SSRE	68%
B-4262	69%	B-674 Series	65%	KB111-SSWM	68%
B-4288	67%	B-677	50-70%		
B-4353	50-70%	B-6777	50-70%		
B-4354	50-70%	B-680	50-70%		
B-43644	65%	B-6806 Series	65-70%		
43644-134	50-70%	B-6807	50-70%		
B-4369	69%	B-68137	65-70%		
B-43699	69%	B-682	50-70%		
4369-134	69%	B-6827	50-70%		
B-4388	67%	B-683	50-70%		
B-4390	50-65%	B-685	50-70%		
B-43944	69%	B-6857	50-70%		
43944-134	69%	B-686	50-70%		
B-43949	69%	B-6861	65-70%		
B-4706 Series		B-68616	65-70%		
B-47064 Serie		B-6867	50-70%		
B-47069 Serie	s 60-70%	B-697	50-70%		
B-4998	65-70%	B-6977	50-70%		
B-505	50-70%	B-699	50-70%		
B-517	65-70%	B-6997	50-70%		
B-518	65-70%	B-6999	50-70%		
B-5181	65-70%	B-69997	50-70%		
B-5191	65-70%	B-7120	50-70%		
B-526	50-70%	B-7128	50-70%		
B-527	50-70%	B-715E	65%	Revised 81611 F	Printed in U.S.A.





## **TB-21 Stainless Steel Cleaning and Maintenance**

Always: Wipe or polish with the grain direction of satin finishes.

Remove any cleaning or soap residue from stainless surface with water and wipe dry with

clean cloth.

Caution: Avoid cleaning products containing bleach, hydrochloric acids and or chlorides . . .

these are frequently found in toilet bowl or tile cleaners and in abrasive scrubbing

powders.

Avoid use of steel wool which can leave behind fine particles that cause surface rust.

Avoid use of abrasive cleaners on bright polish stainless steel surfaces.

CONDITION	CLEANING AGENT	METHOD OF APPLICATION
Dirt, smudges, and fingerprints	Use mild cleaning solution or stainless steel cleaners.	Apply cleaner. Wipe off soil using a cloth or sponge for smooth surfaces and a soft brush for textured surfaces. Rinse and dry.
Graffiti	Bobrick Graffiti Remover, part #891099 or equivalent.	Apply cleaner, rub spots with soft cloth or sponge. Rinse and dry.
Stubborn spots, atmospheric discoloration	Liquid or spray stainless steel polish.	As recommended by manufacturer. Rinse or dry.
Mineral deposit or scale from hard water	Bathroom cleaners containing phosphoric acid or acetic acids.	Apply liberally, allow to stand for a few minutes; scrub with coarse toweling or soft bristle brush in direction of grain.  Rinse and dry.
"Rust" discoloration resulting from exposure to harsh environmental and or chemical conditions	Appropriate cleaner listed above, plus 3M Scotch Brite pad #7447or equivalent.	Clean surface as above, then rub stained area lightly with 3M Scotch Brite pad. Clean with stainless steel polish. Rinse and dry. Rub only with the grain direction of satin fhishes do not use on bright polish stainless steel.

Revised 81611 Printed in U.S.A. © 2011 by Bobrick Washroom Equipment, Inc.





#### **Product Warranties**



#### **Product Warranties**

The following Bobrick products are warranted to be free from defects in workmanship and material under normal usage from the date of purchase for the periods set forth below. (Rust and discolouration to stainless steel parts resulting from exposure to harsh environmental and/or chemical conditions are not considered to be defects inworkmanship or material and there is no express or implied warrant for such conditions. Refer to BobrickAdvisory Bulletin TB-21, Effective Ways to Clean Stainless Steel.)

Washroom Accessories/Soap Dispensers	Limited Warranty	
ConturaSeries Washroom Accessories	3 years	
Soap Dispensers B-306, B-4063, B-4112, B-822 Ser	ies 3 vears	

The following Bobrick mirrors are warranted against silver spoilage from the date of purchase for the periods set forth below:

Mirrors	Limited Warranty
B-290, B-2908, B-292 Series	15 years
B-165, B-1658, B-166 Series	15 years

The following Bobrick hand dryers are warranted to be free from defects in workmanship and material under normal usage from the date of purchase for the periods set forth below:

Hand Dryers	Limited Warranty
AirCraft Dryers B-700, B-750. Eclipse Dryers B-740, B-748 TrimLineSeries Dryers B-7120, B-7128	Motor brushes for 3 years; all other parts for 10 years.
Elan B-715, B-715E	5 years
Compac B-710, B-710E	1 year

The following Koala Kare products are warranted to be free from defects in workmanship and material under normal usage, and a replacement policy against vandalism from the date of purchase for the periods set forth below:

Koala Kare	Products	Limited Warranty
KB110-SSWM	g Stations; 8, KB101-INB, KB110-SSRE-INB, I-INB, KB111-SSWM-INB, INB, KB200, KB200-INB	5 years
Child Protection	on Seat KB102-INB	5 years

The following Grab Rail products are warranted to be free from defects in workmanship and material under normal usage, and a replacement policy against vandalism from the date of purchase for the periods set forth below:

Grab Rails	Limited Warranty
B-661, B-685, B-6857	5 years

#### **Other Products**

Bobrick washroom accessories not listed in this section are warranted to be free from defects in workmanship and material under normal usage service for one year from the date of purchase. (Rust and discolouration to stainless steel parts resulting from exposure to harsh environmental and/or chemical conditions are not considered to be defects in workmanship or material and there is no express or implied warranty provided for such condition.

Refer to Bobrick Advisory Bulletin TB-21, Effective Ways to Clean Stainless Steel.)

#### **Limitations on Warranties**

In all instances, the purchaser's exclusive remedy is for the repair or replacement, at Bobrick's option, of warranted defective products or parts. Bobrick will also bear the cost of the purchaser's return of defective products or parts to Bobrick. Bobrick's warranties set forth above do not cover damage resulting from vandalism. No other remedy (including, but not limited to, damages for field labour charges, lost profits, lost sales, injury to persons or property or any other incidental or consequential losses) is available.

#### **Patents**

Certain Bobrick products are protected in several countries throughout the world by one or more of the following Patent Numbers:

Australia: 325470;

China: ZL200930004164.1;

Europe: 1114637-0001, 1114367-0002; France: 926706, 916396, 322840-45;

Germany: M9303824.0, M9207892.3, M9207590.8, M9207589.4, M9203131.5,

M9203130.7, M9106618.2;

Hong Kong: 9700489.1, 9700488, 9700487.7, 9700486.5; Italy: 67001, 66879,

66877, 64502; 64352, 64351;

Mexico: 6270;

Singapore: DU2003/563, DU2003/562/I, DU2003/11/B, DU2003/10/F;

Spain: 130441/0, 129187/4, 129186/6; Switzerland: 119685;

Taiwan: D136662;

United Kingdom: 2026406, 2026405, 2026390, 2022641, 2022640, 2003959,

2003958. Other patents pending.

#### **Trademarks**

- Bobrick trademark is registered with the United States Patent and Trademark
   Office and as a trademark in several countries throughout the world.
- 2. Koala Kare trademark is registered with United States Patent and Trademark Office and as a trademark in several countries throughout the world.
- 3. MICROBAN trademark is registered with United States Patent and Trademark Office and as a trademark in numerous countries throughout the world.
- Remaining Bobrick trademarks are registered with the United States and Canadian patent and trademark offices and in some other countries throughout the world.

#### **Photo Licences:**

Wynn Macau Resort photo used under the Creative Commons Attribution 3.0 Unported licence. Abu Dhabi International Airport photo courtesy of Nmnogueira at en.wikipedia; used under Creative Commons Attribution-Share Alike 2.5 Generic Licence. Hong Kong Convention and Exhibition Centre photo used under GNU Free Documentation Licence, Version 1.2. 02 World Berlin photo used under GNU Free Documentation Licence, Version 1.2. Illustrations and descriptions herein are applicable to production as of the date of this catalogue.

The manufacturer reserves the right to, and does from time to time, make changes and improvements in designs and dimensions. Catalogue No. IWAE11, 24M.

Feb 2011. © 2011 Bobrick Washroom Equipment, Inc. Printed in USA.

Barben	NOTES	BOBRICK
	NOTES	



Barben		BOBRICK
	NOTES	



Barben	NOTES	BOBRICK
	NOTES	





23 Container Street, Tingalpa, QLD 4173

#### **Head Office**

info@barben.com.au phone: 07 3890 8558 fax: 07 3890 8559