


SELECT THE BEST TOILET PARTITION SYSTEM FOR YOUR PROPERTY'S RESTROOMS.



Prestige Buildings:

Low to moderate traffic Minimal use and abuse Architectural design Quality materials



Standard Use Buildings:

Moderate to heavy traffic Some heavy use/abuse Equipment durability **Budget-sensitive**



Heavy Traffic Buildings:

Extreme traffic flows Vandal-prone/abuse Durability over design Maintenance savings



NEW! TOILET PARTITION PRIVACY OPTIONS



Plan view of Gap-Free doorstile interlocks, not to scale.



Front views of Gap-Free partition doors, open and closed.



GAP-FREE PRIVACY DOORS AND STILES:

Interlocking design, no sight lines Standard or optional full-height hardware 1090 Sierra and 1080/1180 DuraLine Series Option

Overhead-Braced, Ceiling-Hung, Floor-To-Ceiling; Floor-Anchored: 1080/1180 Series only

MAXIMUM-HEIGHT COMPARTMENTS:

72" doors/panels, 4 5/16" floor clearance Standard or optional Full-Height hardware 1090 Sierra and 1080/1180 DuraLine Series Option

Overhead-Braced, Ceiling-Hung, Floor-To-Ceiling, Floor-Anchored; 1080/1180 Series only

THE PRUDENT PROPERTY MANAGER'S BOTTOM LINE IS TWO SHADES OF GREEN.



BEING GREEN AND SEEING GREENSM

Bobrick is committed to assisting developers, architects and property managers in building and sustaining commercial properties with a sensitivity to long-term durability/functionality, and maintenance/replacement containment. Bobrick's toilet partition materials, in tandem with the Company's substantially recycled stainless steel restroom accessories, are testimony to Bobrick's dedication to helping customers be "green." The most important benefits are good corporate citizenship, positive community relations, and saving money.

Recycled Content LEED Category MR 4.1/4.2 Particle boards used in the fabrication of 1540, 1040 and 1030 Series Toilet Partitions are 100% recycled pre- and post-consumer waste.

Plastic laminate material used for the 1540, 1040, and 1030 Series is 22% recycled.

Solid phenolic material used for the 1080 and 1180 Series is 22% recycled.

Solid Color Reinforced Composite (SCRC) material used for the 1090 Series is 15% post-consumer and 15% post-industrial recycled content.



Local Regional Materials LEED Category MR 5.1/5.2.

Bobrick has four geographically dispersed regional toilet partition manufacturing and distribution centers.

The GREENGUARD INDOOR AIR QUALITY CERTIFIED® MARK is a registered certification mark used under license through the GREENGUARD Environmental Institute.



Low Emitting Materials LEED Category EQ 4.4.


Wilsonart Plastic Laminate, Arborite Solid Phenolic and Trespa SCRC materials are GreenGuard® Certified.



The stainless steel toilet partition door hardware and mounting brackets of 1030, 1040, 1080, 1090 and 1180 Series are manufactured with type 304 stainless steel containing 50% to 70% post industrial recycled stainless steel content balanced with virgin iron and ferrous alloys.



Solid Color Reinforced Composite (SCRC)



1090 SierraSeries® SOLID COLOR REINFORCED COMPOSITE (SCRC) **TOILET PARTITION SYSTEM**

Т

Heavy traffic restrooms

Solid color clear through

Superior durability/repairability

Non-ghosting graffiti removal

Class B ASTM E84 Interior Wall and Ceiling Finish Classification

LEED Program contribution

Scratch-, dent-, moisture- and impact-resistant

10-day Rapid **₹**Response® Program:

4 earthtone colors

10-year Limited Warranty

Doors, stiles 3/4" (19mm) thick

Panels ½" (13mm) thick

Dyed wood fibrous material

Reinforced with polycarbonate

and phenolic resins



Heavy Duty Stainless Steel Hardware



STANDARD CONCEALED STAINLESS STEEL HARDWARE

Heavy-gauge type 304 satin-finish stainless steel

Three robust, barrel hinges adjust for partial opening or self closing

Through-bolted panel-to-stile brackets

Reinforced latch, through-bolted keeper

Vandal-resistant door stops

Through-bolted clothes hook

Emergency access door lifts from outside except on outswing door



OPTIONAL FULL-HEIGHT STAINLESS STEEL HARDWARE

Heavy-gauge type 304 satin-finish stainless steel

Self-closing hinge runs full height of door Through-bolted panel-to-stile angle brackets

and U-channels run full height of panels Vandal-resistant door stops; clothes hook

Reinforced latch with through-bolted keeper

Emergency access door lifts from outside except on outswing door

Add suffix .67 to 1092 Series Number





STILE BASE LEVELING DEVICE

7-gauge steel angle leveling bar factory-installed to stile

3/8" (10mm) diameter stainless steel wedge floor anchors

Patented one-piece shoe conceals stile leveling device

STANDARD FACTORY-INSTALLED INSERTS, THROUGH-BOLTED HARDWARE

Threaded brass inserts provide metal-tometal contact for securing door hardware Through-bolted fasteners attach panel-to-stile brackets, clothes hooks and latch keepers Vandal-resistant Pin-in-Head Torx Screws



bobrick.com/1090SierraSeries



CLASS B INTERIOR WALL AND CEILING FINISH CLASSIFICATION

Reference: Technical Bulletin TB-73.



NON-GHOSTING GRAFFITI REMOVAL

Reference: Technical Bulletin TB-80.

Product No. 891099 Graffiti Remover 10 fl oz bottle.



SCRATCH- AND DENT-RESISTANT

References: Technical Bulletins TB-78 and TB-79.



CONTRIBUTES TO LEED CERTIFICATION

Reference: Technical Bulletin TB-77.







MOUNTING CONFIGURATIONS

- 1. Overhead-Braced 2. Floor-To-Ceiling
- 3. Ceiling-Hung



Front views of Gap-Free partition doors, open and closed.




2098 Series, Ceiling-Hung mounting configuration shown.


TOILET PARTITION PRIVACY OPTIONS

- 1. Gap-Free interlocking design, no sight lines.
- 2. Maximum-Height: 72" doors/panels, 4 5/16" floor clearance. See page 2.

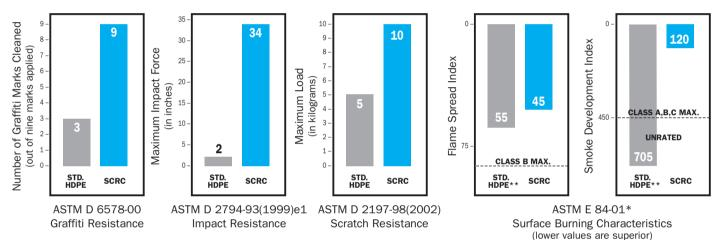


bobrick.com/1090SierraSeries





PERFORMANCE COMPARISON: STANDARD UNTREATED HDPE VS. SCRC



^{*}Controlled test; not actual fire conditions

10-DAY RAPID RESPONSE PROGRAM


- 25 compartments
- Ship 10 workdays after order approval; no extra charge
- 4 standard colors
- Three mounting configurations, two hardware options
- Excludes Gap-Free, Maximum-Height Privacy Options

HOW TO ORDER:

- 1. Pick the color.
- 2. Select mounting configuration (1090 Series is available in three mounting configurations).
- Choose the hardware desired: Standard Concealed or Optional Full-Height.
- Choose the privacy option(s) desired: Gap-Free and/or Maximum-Height.
- Example: Terra Cotta, Overhead-Braced, Full-Height Hardware, Gap-Free: 1092G.67, SC03.

EARTHTONE COLOR COLLECTION

Now you can brighten your restrooms with SierraSeries contemporary earthtones, and with GraffitiOff Surface you no longer need black toilet partitions to minimize the partial or unsuccessful removal of graffiti.









SC01 Golden Khaki SC02 Desert Beige SC03 Terra Cotta

SC04 Forest Green

IMPORTANT NOTE: Minor edge nicks and random color variations are a normal consequence of manufacturing material containing natural fibers. SierraSeries Solid Color Reinforced Composite (SCRC) colors are printed reproductions and are for descriptive purposes only. Request actual color samples for color confirmation.

1090 SierraSeries PRODUCT SELECTION:

Mounting	Standard Hardware		Optional Full-He	eight Hardware
Configuration		Gap-Free		Gap-Free
Overhead-Braced	1092	1092G	1092.67	1092G.67
Floor-To-Ceiling	1096	1096G	1096.67	1096G.67
Ceiling-Hung	1098	1098G	1098.67	1098G 67

Maximum-Height Doors and Panels: Change Series Number from 1090 to 2090.

Example: Overhead-Braced, Full-Height Hardware, Maximum-Height Doors and Panels: 2092.67



^{**}Untreated HDPE tested without aluminum heat since

Solid Phenolic



1080/1180 DuraLineSeries® SOLID PHENOLIC **TOILET PARTITION SYSTEM**



Combines durability and distinction for moderateand heavy-traffic restrooms

Solid-core construction

Architectural black edge design

Non-ghosting graffiti removal

Class A or B ASTM E84 Interior Wall and Ceiling

Finish Classification

Scratch-, dent-, moisture- and impact-resistant

10-day Rapid € Response Program: 18 standard colors and patterns

15-year Limited Warranty

Doors, stiles 3/4" (19mm) thick

Panels ½" (13mm) thick

Bonded Solid Phenolic core is multiple layers of

resin-impregnated kraft paper

Color and clear Melamine surface sheets

Heavy Duty Stainless Steel Hardware



STANDARD CONCEALED STAINLESS STEEL HARDWARE

Heavy-gauge type 304 satin-finish stainless steel

Three robust, barrel hinges adjust for partial opening or self closing

Slide latch with keeper

Convenient clothes hook

Emergency access door lifts from outside except on outswing door



OPTIONAL FULL-HEIGHT STAINLESS STEEL HARDWARE

Heavy-gauge type 304 satin-finish stainless steel

Self-closing hinge runs full height of door

Angle brackets and U-channels run full height of panels

Vandal-resistant door stops

Reinforced latch and keeper: clothes hook

Emergency access door lifts from outside except on outswing door

Add suffix .67 to 1080/1180 Series Number





STILE BASE LEVELING DEVICE

7-gauge steel angle leveling bar factory-installed to stile

3/8" (10mm) diameter stainless steel wedge floor anchors

Patented one-piece shoe conceals stile leveling device

STANDARD FACTORY-INSTALLED INSERTS

Threaded brass inserts provide metal-to-metal contact for securing door hardware

Inserts withstand over 1500 lbs (6672 N) of pull-out force

Vandal-resistant Pin-in-Head Torx Screws

bobrick.com/1080-1180DuraLineSeries



CLASS A OR B INTERIOR WALL AND CEILING FINISH CLASSIFICATION

Reference: Technical Bulletin TB-73.



NON-GHOSTING GRAFFITI REMOVAL

Reference: Technical Bulletin TB-80.

Product No. 891099 Graffiti Remover 10 fl oz bottle.





SCRATCH- AND IMPACT-RESISTANT References: Technical Bulletin TB-78 and TB-79.



MOISTURE-RESISTANT

Withstands hose-down maintenance and environmental moisture.



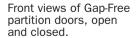




MOUNTING CONFIGURATIONS

1. Floor-Anchored 2. Overhead-Braced 3. Floor-To-Ceiling 4. Ceiling-Hung








2081 Series, Floor-Anchored mounting configuration shown.

TOILET PARTITION PRIVACY OPTIONS


- 1. Gap-Free interlocking design, no sight lines. 2. Maximum-Height: 72'' doors/panels, $4\,\,^5\!\!/16''$ floor clearance. See page 2.

bobrick.com/1080-1180DuraLineSeries



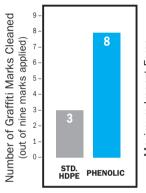


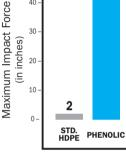
48



SOLID PHENOLIC

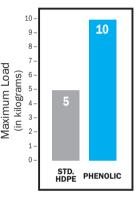
PERFORMANCE COMPARISON: STANDARD UNTREATED HDPE VS. SOLID PHENOLIC





40

30







ASTM D 6578-00 Graffiti Resistance

Impact Resistance *Controlled test; not actual fire conditions **Untreated HDPE tested without aluminum heat sinc

ASTM D 2794-93(1999)e1 ASTM D 2197-98(2002) Scratch Resistance

P-500 Black Star

ASTM E 84-01* Surface Burning Characteristics (lower values are superior)

10-DAY RAPID ₹RESPONSE PROGRAM

- 25 compartments, 1080 Series only.
- Ship 10 workdays after order approval; no extra charge
- 18 standard Solid Phenolic colors and patterns
- Four mounting configurations, two hardware options
- Excludes 1180 Series, Gap-Free and Max. Ht. Privacy Options

HOW TO ORDER:

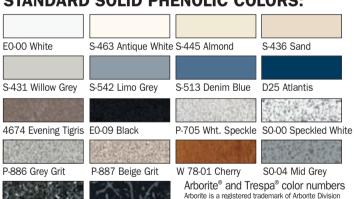
- 1. Pick the color or pattern.
- 2. Select Interior Wall and Ceiling Finish Classification (A: 1180 Series, B: 1080 Series).
- 3. Select mounting configuration (Solid Phenolic is available in four mounting configurations).
- 4. Choose the hardware desired: Standard Concealed or Optional Full-Height.
- 5. Choose the privacy option(s) desired: Gap-Free and/or Maximum-Height.
- 6. Example: Antique White, Class B, Overhead-Braced, Full-Height Hardware, Gap-Free: 1082G.67, S-463.

Maximum-Height Doors and Panels: Change Series Number from 1080/1180 to 2080/2180. Example: Class B Solid Phenolic, Ceiling-Hung, Optional Full-Height Hardware, Maximum-Height Doors and Panels, Gap-Free: 2088G.67

1080/1180 DuraLineSeries PRODUCT SELECTION:

Mounting	Standard Hardware				
Configuration		Gap-Free			
Floor-Anchored	1081/1181	1081G/1181G			
Overhead-Braced	1082/1182	1082G/1182G			
Floor-To-Ceiling	1086/1186	1086G/1186G			
Ceiling-Hung	1088/1188	1088G/1188G			

STANDARD SOLID PHENOLIC COLORS:



Arborite is a registered trademark of Arborite Division of ITW Canada. Trespa is a registered trademark of Trespa International BV. C0-09 Black Craquele

IMPORTANT NOTE: Woodgrain partitions have vertical grain direction only. Woodgrain panels wider than $72^{\prime\prime}$ (1830mm) are in two pieces with a field-installed aluminum "H" channel covering the seam, furnished at an additional charge. Solid Phenolic Colors are printed reproductions and are for descriptive purposes only. Refer to manufacturer's samples for absolute color fidelity. Color Guide and samples available on request. Additional colors are available and may be subject to extra charges, longer lead times.

Optional	Full-Hei	ght Hardware
		Gap-Free
1081.67/1181	.67	1081G.67/1181G.67
1082.67/1182	.67	1082G.67/1182G.67
1086.67/1186	.67	1086G.67/1186G.67
1088.67/1188	.67	1088G.67/1188G.67

Plastic Laminate



1540 ClassicSeries™ PLASTIC LAMINATE TOILET PARTITION SYSTEM



Moderate-use restrooms

Budget-sensitive projects

12

Industrial-grade particle board core

High-pressure plastic laminate edges and surfaces

Class B ASTM E84 Interior Wall and Ceiling Finish Classification

Scratch-, dent- and impact-resistant

Doors, panels, stiles 1" (25mm) thick

10-day Rapid **≸** Response Program: 35 standard colors and patterns (See page 18)

20-day Fast **#** Color[™] Plastic Laminate Program: 400+ colors and patterns (See page 19)


1-year Limited Warranty

Zamak and Heavy-Duty Stainless Steel Hardware



STANDARD THROUGH-BOLTED ZAMAK HARDWARE

Hinges, latch, keeper, coat hook, mounting hardware are polished chrome-plated Zamak. For emergency access door lifts from outside. Patented one-piece stainless steel shoe conceals stile leveling device.



STANDARD OVERHEAD-BRACED STILE BASE, LEVELING DEVICE

12-gauge plated steel brackets attached to bottom of stile. Furnished with leveling bolt, floor "L" brackets, screws, plastic anchors.



OPTIONAL STEEL-CORE STILE AND WELDED LEVELING DEVICE

11-gauge steel stile core welded to $\frac{3}{8}$ " (10mm) thick plated steel leveling bar forms single structural unit. Add suffix .63 to 1540 Series Number.



OPTIONAL THROUGH-BOLTED STAINLESS STEEL HARDWARE

Heavy-duty, cast type 304 stainless steel hinges, clothes hook, emergency access door keeper. Stainless steel mounting brackets and shoe. Add suffix .64 to 1540 Series Number.



STANDARD FLOOR-ANCHORED STILE BASE, LEVELING DEVICE

 $\frac{3}{8}$ " (10mm) thick plated steel leveling bar factory-installed to stile. Furnished with $\frac{3}{8}$ " (10mm) diameter stainless steel wedge floor anchors.

DESIGNER'S NOTE:

Classic, Designer and TrimLine Series are not recommended for heavy traffic and vandal-prone restrooms, moisture-prone spaces or hose-down maintenance. SierraSeries and DuraLineSeries toilet partitions are recommended for these restroom conditions.

bobrick.com/1540ClassicSeries




CLASS B INTERIOR WALL AND CEILING FINISH CLASSIFICATION

Reference: Technical Bulletin TB-73.




NON-GHOSTING GRAFFITI REMOVAL

Reference: Technical Bulletin TB-80.
Product No. 891099 Graffiti Remover 10 fl oz bottle.



SCRATCH-RESISTANT

Reference: Technical Bulletin TB-79.



IMPACT-RESISTANT

Reference: Technical Bulletin TB-78.







MOUNTING CONFIGURATIONS

- 1. Floor-Anchored 2. Overhead-Braced
- 3. Ceiling-Hung




Photograph not to scale; headrail and shoes not shown.

EXPOSED HARDWARE

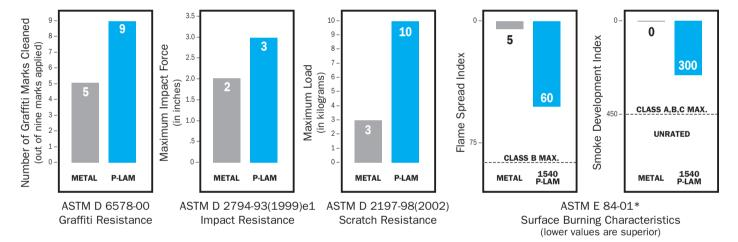
Front view of 1540 ClassicSeries shown.



bobrick.com/1540ClassicSeries



PERFORMANCE COMPARISON: POWDER-COATED METAL VS. PLASTIC LAMINATE



^{*}Controlled test; not actual fire conditions.

HOW TO ORDER:

- 1. Pick the color or pattern, see pages 18 and 19.
- 2. Select mounting configuration (1540 Series is available in three mounting configurations).
- 3. Select the stile core/base desired: Standard or Optional Steel Core Stile and Welded Leveling Device.
- 4. Choose the hardware desired: Standard Zamak or Optional Stainless Steel.
- 5. Example: Designer White, Overhead-Braced, Steel Core Stile and Welded Leveling Device and Stainless Steel Hardware: 1542.63/.64, D354.

1540 ClassicSeries PRODUCT SELECTION:

Mounting Configuration	Standard Hardware	Optional Steel Core Stile, Welded Leveling Device	Optional Stainless Steel Hardware	Optional Steel Core Stile, Welded Leveling Device; Stainless Steel Hardware
Floor-Anchored	1541	1541.63	1541.64	1541.63/.64
Overhead-Braced	1542	1542.63	1542.64	1542.63/.64
Ceiling-Hung	1548	1548.63	1548.64	1548.63/.64

10-DAY RAPID#RESPONSE PROGRAM, 20-DAY FAST#COLOR PROGRAM

See pages 18 and 19.



bobrick.com/1040DesignerSeries .../1030TrimLineSeries



1040 DesignerSeries[™]

.050" (1mm) thick plastic laminate edges and surfaces.



1030 TrimLineSeries[™]

Satin-finish stainless steel edge trim routed flush with plastic laminate surfaces.



STANDARD CONCEALED STAINLESS **STEEL HARDWARE**

Two satin-finish adjustable barrel hinges, slide latch with keeper, clothes hook; emergency access.



OPTIONAL FULL-HEIGHT STAINLESS STEEL HARDWARE

Self-closing hinge, brackets, U-channels, door stops, latch and keeper; clothes hook. Add suffix .65.



STANDARD STEEL-CORE STILE AND WELDED LEVELING DEVICE

Steel-core stile welded to steel leveling bar.





THREADED INSERTS, T-NUTS

Factory installed. Provide metal-to-metal contact for securing door hinges and latch track.

bobrick.com/1040DesignerSeries .../1030TrimLineSeries

HOW TO ORDER 1040 SERIES:

- 1. Pick the color or pattern, see pages 18 and 19.
- 2. Select mounting configuration (1040 Series is available in three mounting configurations: Floor-Anchored, Overhead-Braced, Ceiling-Hung).
- 3. Choose the hardware desired: Standard Concealed or Optional Full-Height.
- 4. Example: Grev Glace, Floor-Anchored, Full-Height Hardware: 1041.65, 4142,

1040 DesignerSeries PRODUCT SELECTION:

Mounting Configuration	Standard Hardware	Optional Full- Height Hardware
Floor-Anchored	1041	1041.65
Overhead-Braced	1042	1042.65
Ceiling-Hung	1048	1048.65

HOW TO ORDER 1030 SERIES:

- 1. Pick the color or pattern, see pages 18 and 19.
- 2. Select mounting configuration (1030 Series is available in three mounting configurations: Floor-Anchored, Overhead-Braced, Ceiling-Hung).
- 3. Choose the hardware desired: Standard Concealed or Optional Full-Height.
- 4. Example: Tungsten EV, Overhead-Braced. Full-Height Hardware: 1032.65, 4814.

1030 TrimLineSeries PRODUCT SELECTION:

Mounting Configuration	Standard Hardware	Optional Full- Height Hardware
Floor-Anchored	1031	1031.65
Overhead-Braced	1032	1032.65
Ceiling-Hung	1038	1038.65

DESIGNER'S NOTE 1040 SERIES:

Per ASTM E84 tests: Flame-spread index - 60 Smoke-developed index - 195 Meets Class B ASTM E84 Interior Wall and Ceiling Finish Classification See Bobrick Advisory Bulletin TB-73

DESIGNER'S NOTE 1030 SERIES:


Per ASTM E84 tests: Flame-spread index - 60 Smoke-developed index - 265 Meets Class B ASTM E84 Interior Wall and Ceiling Finish Classification See Bobrick Advisory Bulletin TB-73

10-DAY RAPID #RESPONSE PROGRAM, 20-DAY FAST #COLOR PROGRAM

See pages 18 and 19.

CONCEALED HARDWARE





Photographs not to scale; headrail and shoes not shown.

FRONT VIEW

1040 Designer (shown) and 1030 TrimLine Series.

INSIDE VIEW

1040 Designer (shown) and 1030 TrimLine Series.



bobrick.com/DividersScreens

SHOWER DIVIDERS, DRESSING COMPARTMENTS, URINAL SCREENS



OVERHEAD-BRACED SHOWER DIVIDERS Shower curtain track and hooks in headrail.

Coordinate urinal, entrance screens, shower dividers and dressing compartments with toilet partitions. Select 1092 or 1080/1180 shower dividers and dressing compartments for wet-areas. Overhead-braced configuration can be furnished with shower curtains, curtain track and hooks concealed in headrail.



WALL-HUNG, FLOOR-ANCHORED, POST-TO-CEILING SCREENS HOW TO ORDER:

Pick the color or pattern, see pages 7, 11, 18 and 19.
 Select the product (Shower Divider, Dressing Compartment, Urinal Screen).
 Choose the Series (Classic, Designer, TrimLine, DuraLine, Sierra).
 Select the mounting configuration.
 Example: Brittany Blue, Urinal Screen, Classic Series, Wall-Hung: 1545, D321.

SHOWER DIVIDERS, DRESSING COMPARTMENTS, AND URINAL SCREENS PRODUCT SELECTION:

Series	Shower Dividers Dress.Comp.		Urinal Screen Configurations			
	Overhead-Braced	Overhead-Braced	Floor-Anchored	Post-to-Ceiling	Wall-Hung	Ceiling-Hung
ClassicSeries	NR	1542	1541	N/A	1545	1548
DesignerSeries	NR	1042	1041	1043	1045	1048
TrimLineSeries	NR	1032	1031	1033	1035	1038
DuraLineSeries	1082/1182	1082/1182	1081/1181	1083/1183	1085/1185	1088/1188
SierraSeries	1092	1092	N/A	1093	1095	N/A

NR: Not recommended for wet areas. N/A: Not available.

bobrick.com/PlasticLaminateColors

STANDARD PLASTIC LAMINATE COLORS AND PATTERNS: All Wilsonart® color numbers



IMPORTANT NOTE: Woodgrain partitions have vertical grain direction only. Woodgrain panels wider than 60" (1525mm) will be spliced, joining the two pieces onto the particle board core for an additional charge. Plastic Laminate Colors above are printed reproductions and are for descriptive purposes only. Refer to manufacturer's samples for absolute color fidelity. Color Guide and samples are available from Bobrick on request. Additional colors are available and may be subject to extra charges and longer lead times.

4759 Mystq. Mrn.

10-DAY RAPID #RESPONSE® TOILET PARTITION ORDER FULFILLMENT PROGRAM

Series	Max. No. Cmpts.	Colors	Mounting	Ready For Shipment	
1540	25	35	*		
1030	25	35	*	10 Workdays	
1040	25	35	*	After Order	
1080	25	18	AII	Approval	
1090	25	4	**		


- *Ceiling-Hung, Floor-Anchored and Overhead-Braced; not available in Floor-To-Ceiling.
- **Overhead-Braced, Floor-To-Ceiling and Ceiling-Hung; not available in Floor-Anchored.
- 1180 Series, Gap-Free and Maximum-Height Privacy Options not available with Rapid Response.



4630 Cloud Neb.

bobrick.com/FastColorProgram

NEW! 20-DAY FAST COLOR™ 400+ PLASTIC LAMINATE TOILET PARTITION PROGRAM



20-DAY FAST **₹**COLOR PROGRAM

- 15 compartments
- · Ship 20 workdays after order approval
- 400+ Wilsonart, Formica, Nevamar standard, stocked colors
- Three mounting configurations (Ceilling-Hung, Floor-Anchored, Overhead-Braced)
- Two hardware options
- Three Series (1540, 1040, 1030; there is a longer lead time for 1030 Series in Canada)

NUMBER OF COLORS AND PATTERNS BY MANUFACTURER:

Wilsonart: 171 Formica: 129 Nevamar: 120







Color submittals download from: • www.wilsonart.com

• www.formica.com • www.nevamar.com

BOBRICK'S IBOB ORDER ENTRY SYSTEM ON BOBRICK.COM:

- Instant confirmation of color or pattern availability.
- Immediate electronic job quotation to distributor.

Wilsonart, Formica and Nevamar are registered trademarks of Wilsonart International, Formica Corporation and Panolam Industries respectively





NEAR TO YOU

Bobrick's North American network of manufacturing, customer service and distribution facilities provides responsive customer support from four strategic locations.

COMPANY DIRECTORY:

Los Angeles: 11611 Hart Street

North Hollywood, California 91605-5882

Washroom Accessories: (818) 982-9600, FAX: (818) 503-1102

e-mail: customerservicelà@bobrick.com

Toilet Partitions: (818) 982-9070; FAX: (818) 503-9287

e-mail: lacspartitions@bobrick.com

Jackson, TN: 100 Bobrick Drive Jackson, TN 38301-5625

Washroom Accessories: (731) 424-7000, FAX: (731) 424-7800

e-mail: customerservicetn@bobrick.com

Toilet Partitions: (731) 424-7000, FAX: (731) 265-0578

New York: 200 Commerce Drive Clifton Park, NY 12065-1350

(518) 877-7444; FAX: (518) 877-5029 e-mail: customerserviceny@bobrick.com

Canada: Bobrick Washroom Equipment Company 45 Rolark Drive, Scarborough, Ontario M1R 3B1 (416) 298-1611; FAX: (416) 298-6351

e-mail: customerserviceto@bobrick.com International Sales: 11611 Hart Street North Hollywood, California 91605-5882 (818) 764-1000; FAX: (818) 503-9941

Australia: Bobrick Washroom Equipment Pty. Ltd. +1 (818) 764-1000; FAX: +1 (818) 503-9941

e-mail: international@bobrick.com

e-mail: international@bobrick.com

Germany: Bobrick Washroom Equipment +1 (818) 764-1000; FAX: +1 (818) 503-9941

e-mail: info@bobrick.de

United Kingdom: Bobrick Washroom Equipment Ltd. +44 (0)20 8366 1771; FAX: +44 (0)20 8363 5794

e-mail: uksales@bobrick.com

Bobrick products are protected under one or more of the following Patent Numbers. **Canada:** 2196729; **United States:** 7520022, 7032351, 6443411, 5660011, Other patents pending.

See Bobrick's Washroom Accessories Catalog to find products that meet the occupancy needs of a variety of building types.



ORDER YOUR TEST KIT TODAY

Compare Solid Color Reinforced Composite (SCRC) with solid plastic. Telephone (800) 553-1600 or visit www.bobrick.com for a complimentary test kit.

BOBRICK PRODUCT WARRANTIES AND LIMITATIONS:

Product Warranties

The following Bobrick toilet partition panels, doors and stiles are warranted against breakage, corrosion, delamination and defects in workmanship from the date of purchase for the periods set forth below (this limited warranty is conditioned on the toilet partitions being properly installed, used and serviced):

Toilet Partitions	Limited Warranty
SierraSeries, 1090	10 years
DuraLineSeries, 1080/1180	15 years
Toilet Partition Series not otherwise listed	1 year
(i.e., TrimLine, Designer, ClassicSeries)	

Hardware for all series of Bobrick toilet partitions is warranted to be free from defects in workmanship and material under normal usage service for one year from the date of purchase. (Rust and discoloration to stainless steel parts resulting from exposure to harsh environmental and/or chemical conditions are not considered to be defects in workmanship or material and there is no expressed or implied warranty provided for such condition. Refer to Bobrick Advisory Bulletin TB-21, Effective Ways to Clean Stainless Steel.)

Limitations on Warranties

In all instances, the purchaser's exclusive remedy against Bobrick is for the repair or replacement, at Bobrick's option, of warranted defective products or parts. Bobrick will also bear the cost of the purchaser's return of defective products or parts to Bobrick. Bobrick's warranties set forth above do not cover damage resulting from vandalism. No other remedy (including, but not limited to, damages for field labor charges, lost profits, lost sales, injury to persons or property or any other incidental or consequential losses) is available.



ClassicSeries, DesignerSeries, MatrixSeries, FastColor, TrimLineSeries are each trademarks; ConturaSeries, RapidResponse, SierraSeries, DuraLineSeries, GraffitiOff are each registered trademarks of Bobrick Washroom Equipment, Inc. Illustrations and descriptions herein are applicable to production as of the date of this catalog. The manufacturer reserves the right and does from time to time make changes and improvements in designs and dimensions. Catalog No. TP-0907, 150M. October 31, 2009. © 2009 Bobrick Washroom Equipment, Inc. Printed in U.S.A.